

Simplifying **lives**.

THE DOORS TO ELEGANCE OPEN SILENTLY.

E-Soft Linear Hinge - 3D







125° HINGE-OVERLAY (SOFT CLOSE)



THICK DOOR HINGE 15-35mm (SOFT CLOSE)



155° HINGE - ZERO PROTRUSION (SOFT CLOSE)

>E-Soft

(e)CO)

Linear Hinge - 3D

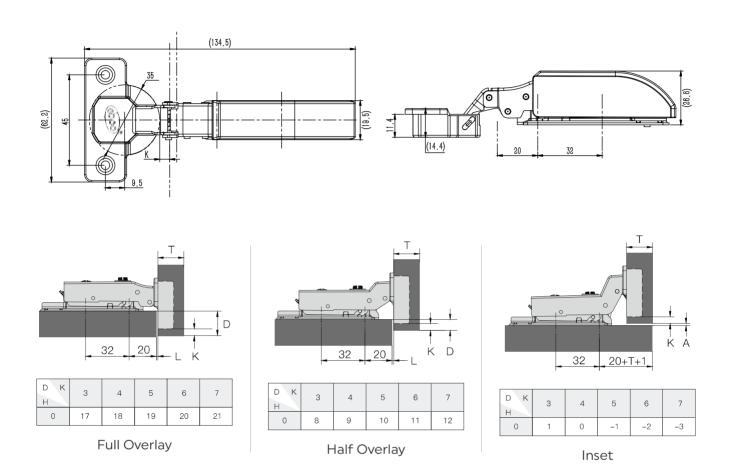


- 3D Adjustment
- Soft Closing
- Max opening: 105°
- Max shutter size: **900mm x 600mm** (6kg) for 2 hinges
- Shutter cavity: Ø35mm, 11.4mm deep
- Shutter thickness: 14-22mm
- Click-on linear mounting plate
- Cap & arm cover
- Available in **Titanium & Nickel Plated** finishes

E-Soft Linear Hinge - 3D



► Technical Drawings




PRODUCT	CODE	FINISH	PCS./SET
E-Soft Linear Hinge – 3D Full Overlay with Linear Mounting Plate	ESL1	Nickel Plated	Set of 2
E-Soft Linear Hinge – 3D Half Overlay with Linear Mounting Plate	ESL2	Nickel Plated	Set of 2
E-Soft Linear Hinge – 3D Inset with Linear Mounting Plate	ESL3	Nickel Plated	Set of 2
E-Soft Linear Hinge – Plastic Covers	ESL-C-NP	Nickel Plated	Set of 2
E-Soft Linear Hinge – 3D Full Overlay with Linear Mounting Plate	ESL1-TN	Titanium	Set of 2
E-Soft Linear Hinge – 3D Half Overlay with Linear Mounting Plate	ESL2-TN	Titanium	Set of 2
E-Soft Linear Hinge – 3D Inset with Linear Mounting Plate	ESL3-TN	Titanium	Set of 2
E-Soft Linear Hinge – Plastic Covers	ESL-C-TN	Titanium	Set of 2

^{*}Subject to change without prior intimation

125° Hinge-Overlay (Soft close)



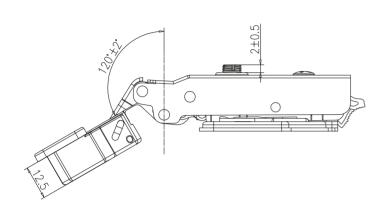


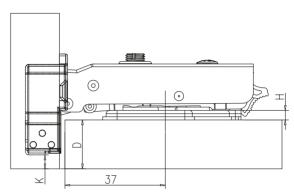
- Ideal for openable wardrobes
- Unique buit-in damping system allows the shutter to close in slow motion without banging
- Available in full overlay
- Max opening: 125°
- Max shutter size: **34" x 22" (850mm x 550 mm)** for 2 hinges
- Shutter cavity: Ø 35mm, 13mm deep, 4mm from edge
- Finish: Nickel Plated

125° Hinge-Overlay (Soft close)



► Technical Drawings

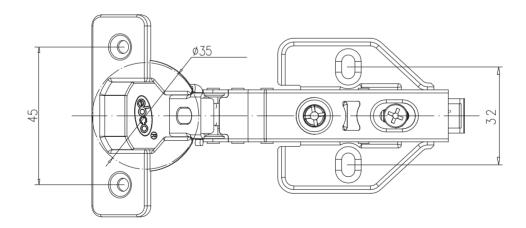




H=13+K-D

D K 3 4 5


0 16 17 18



PRODUCT	CODE	FINISH	PCS./SET
125º Hinge-Overlay (Soft Close)	H125-1-SC	Nickel Plated	Set of 2

Thick Door Hinge 15-35mm (Soft close)



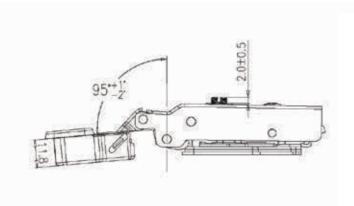


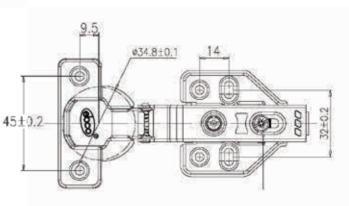
- Specially designed hinge for shutter thickness of 15-35mm
- Max opening: 95°
- For cabinet side panel thickness: 17-22mm
- Available for Overlay & Half-overlay door applications.
- Soft-closing mechanism allows gentle closing of the cabinet door.
- Shutter cavity : **Ø35mm, 11.5mm** deep
- Finish: Nickel Plated

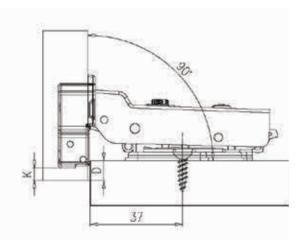
Thick Door Hinge 15-35mm (Soft close)



► Technical Drawings







D K	3	4	5	6	7	8
0	8	9	10	11	12	13

Half-Overlay

12		180.			
			0	2	H
0			11.	H _N	1
4	1 ,	1			Ę.

D K	3	4	5	6	7	8
0	17	18	19	20	21	22

Overlay

PRODUCT	CODE	FINISH	PCS./SET
Thick Door Hinge 15-35mm Overlay	HTD1-15-35-SC	Nickel Plated	Set of 2
Thick Door Hinge 15-35mm Half-Overlay	HTD2-15-35-SC	Nickel Plated	Set of 2

^{*}Subject to change without prior intimation

155° Hinge - Zero Protrusion (Soft close)



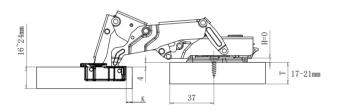


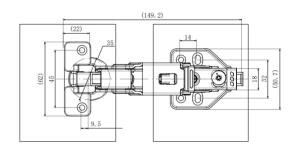
- 155° ZERO PROTRUSION hinge ensures clear/non-obstruct opening of the cabinet door.
- Specially designed for the cabinets that house drawers.
- Available for Overlay & Half-overlay door applications.
- Max opening: 155°
- Soft-closing mechanism allows gentle closing of the cabinet door.
- Shutter cavity: Ø35mm, 11.5mm deep
- Shutter thickness: 16-24mm
- Cabinet side panel thickness: 17-21mm
- Finish: Nickel Plated

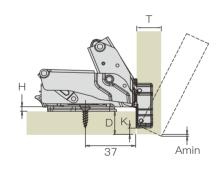
155° Hinge - Zero Protrusion (Soft close)



Technical Drawings 155°







D K	3	4	5	6	7
0	17	18	19	20	21

H=14+K-D

T
H 37 K Amin
3/ \ Amin

D	K	3	4	5	6	7
	0	8	9	10	11	12

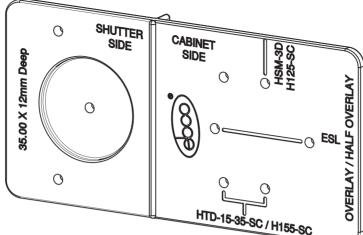
H=5+K-D

PRODUCT	CODE	FINISH	PCS./SET
155° Hinge – Soft Close Overlay	H155-1-SC	Nickel Plated	Set of 2
155 ^o Hinge – Soft Close Half-Overlay	H155-2-SC	Nickel Plated	Set of 2

^{*}Subject to change without prior intimation



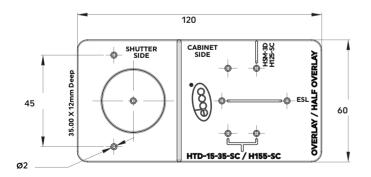
Hinge Drilling
Template

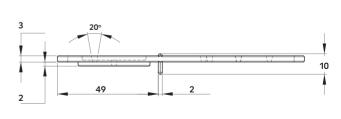


Special Features

- Simultaneous marking on shutter and cabinet ensures accuracy and productivity.
- Standard 1:1 drilling template made of plastic for user convenience.
- To be used with only Overlay & Half-Overlay type of hinges.
- Drilling template can be used for following Hinges:
 - E-Soft Linear Hinge 3D : ESL Series
 - Thick Door Hinge 15-35mm (Soft Close): HTD 15-35-SC Series
 - 155° Hinge Zero Protrusion (Soft Close): H155-SC Series
 - Hinge Slow Motion 3D: HSM-3D Series
 - 125° Hinge Overlay (Soft Close): H125-SC Series

▶ Technical Drawings





PRODUCT	CODE	FINISH	PCS./SET
Hinge Drilling Template	HDT1	-	-

^{*}Subject to change without prior intimation